

SOFT LED 4 165 W – Enhanced CRI

LED SOFTLIGHT

White light, Remote Phosphors either Tungsten (CRI>95)or Daylight (CRI>91) balanced Correlated Colour Temperature







OVERVIEW

Data Sheet

De Sisti Soft LED 4

This innovative Remote Phosphors 165W LED SOFTLIGHT, with its COLOR RENDERING INDEX – CRI higher than 95 for the Tungsten CCT and Higher than 91 for the Daylight CCT, provides a smooth and soft shadow projecting beam, yet within a controlled field that makes it ideal for multiple camera set ups. In fact, differently from typical LED PANELS with multiple LEDs, the DE SISTI SOFT LED is a single Surface emitter with an optimized optics to produces multidirectional light emission and reflection, yet within a field that can be contained and controlled by means of the various honeycombs and intensifiers made available.

Its main features are:

- a controlled Beam and SOFT White Source, ideal for multiple camera use in the studio, with more effective control of the beam projection and effective Honeycombs
- producing SOFT SHADOWS,
- with a beautiful EVEN DISTRIBUTION and a real quality projection with precise reference white.
- NO PIXEL EFFECT from the LED (which is a problem from many other Brand's LED PANELS in the market).
- Contained Size, reduced weight and exceptional efficiency for energy savings and lit Talent comfort.
- Choice of Manual or Pole operation, the full dimming is through DMX and the LEDs are supplied with DC throughout the 0 to 100% dimming range, for a full FLICKER FREE operation and super smooth cross fades.
- The unit is self contained and requires no other external power supplies or devices....both Mains and DMX connections are DAISY Chain able.

FEATURES

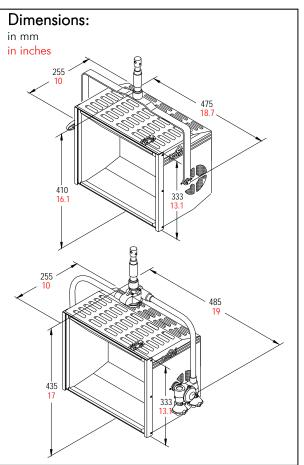
- Remote Phosphors Panel (interchangeable).
- Rugged and Lightweight Carbon Steel housing with low glare black epoxy powder coating, with internal reinforces.
- High efficiency Automatic Cooling.
- DMX (or local) control of the Light intensity from 0 to 100% with smooth transition and theatrical quality dimming....flicker free at any dimming level.
- Special Optics for SOFT LIGHT and improved efficiency.
- The accessories are secure regardless of the orientation of the fixture. Accessories have been designed for one hand installation.
- Available with either positive lock manual yokes for comfort and ease of handling, or pole operated yokes which can be used via the lighting pole for Panning and Tilting the lights as well as manually, since the mechanical activators are equipped with clutches.





CHARACTERISTICS & PERFORMANCE DATA

DESCRIPTION	VALUE	
Power to LED	165W DC Current to the LED (no flicker)	
 Power Consumption 	Europe 190W @ 230 V 50-60 Hz	America 205W @ 120 V 50-60 Hz
DMX Data link USITT DMX512-A	This product uses a 5-pin XLR for DMX input and output. Use a shielded data cables. Do not overload the daisy chain. Up to a maximum of 32 devices can be used on a single DMX chain.	
DMX Channels	1 at 8bit: Dimmer 2 at 16bit: Dimmer	
LED BARS Lifetime	50.000 hours with 70% Lumen Maintenance.	
Protection Type	IP 22	
 Max. Housing Surface Temperature 	70° C	
 Weight of Fixture with yoke 	M.O. 8,3 kg.	P.O. 9,6 kg.



POWER AND DMX DAISY CHAIN



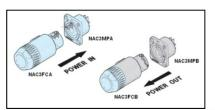
The SOFT LED permits both POWER and DMX DAISY CHAIN. In fact each Fixture is respectively equipped with:

For DMX:

• 1 XLR5 pin Panel Mount Male & Female (DMX IN & OUT)

For Mains Supply

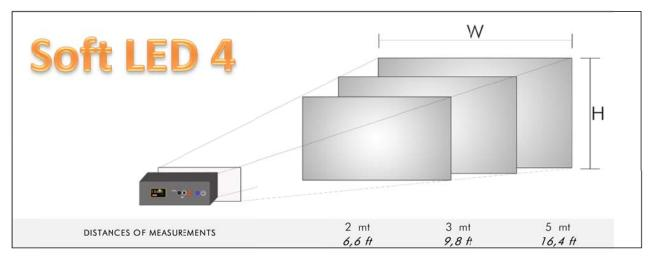
- 1 20A Powercon NAC3MPA BLUE (POWER IN)
- 1 20A Powercon NAC3MPB WHITE (POWER OUT)



www.desisti.it



PHOTOMETRIC DATA: Illumination



ILLUMINATION LEVELS AT DISTANCES ON SOFT LED 4 - 165W

PHOTOMETRIC DATA Soft LED 4 - 165W (CRI 95)

C.C.T. (Correlated Color Temperature) balanced to match 3.200°K TUNGSTEN LAMPS

Illumination center values at the followin	g distances	2 mt 6,6 ft	3 mt <i>9,8 f</i> t	5 mt 1 <i>6,4 ft</i>
SL4 Tungsten w/o Front Accessories	i.373 (d	1.343 lux	597 lux	215 lux
Central Light intensity (Cardle Power) 5		<i>125 FC</i>	<i>55 FC</i>	<i>20 FC</i>
SL4 Tungsten with Intensifier	′.082 cd	1.770 lux	787 lux	283 lux
Central Light intensity (Cardle Power) 7		<i>164 FC</i>	<i>73 FC</i>	<i>26 FC</i>
SL4 Tungsten with Medium Black H.Comb	.589 cd	1.147 lux	510 lux	184 lux
Central Light intensity (Cardle Power) 4		<i>107 FC</i>	<i>47 FC</i>	<i>17 FC</i>
SL4 Tungsten with Narrow Black H.Comb	.395 cd	1.099 lux	488 lux	176 lux
Central Light intensity (Cardle Power) 4		<i>102 FC</i>	<i>45 FC</i>	<i>16 FC</i>
SL4 Tungsten with Medium White H.Comb	.836 cd	1.209 lux	537 lux	193 lux
Central Light intensity (Cardle Power) 4		<i>112 FC</i>	<i>50 FC</i>	<i>18 FC</i>
SL4 Tungsten with Narrow White H.Comb	.567 cd	1.142 lux	507 lux	183 lux
Central Light intensity (Cardle Power) 4		<i>106 FC</i>	47 FC	<i>17 FC</i>

PHOTOMETRIC DATA Soft LED 4 - 165W (CRI 91)

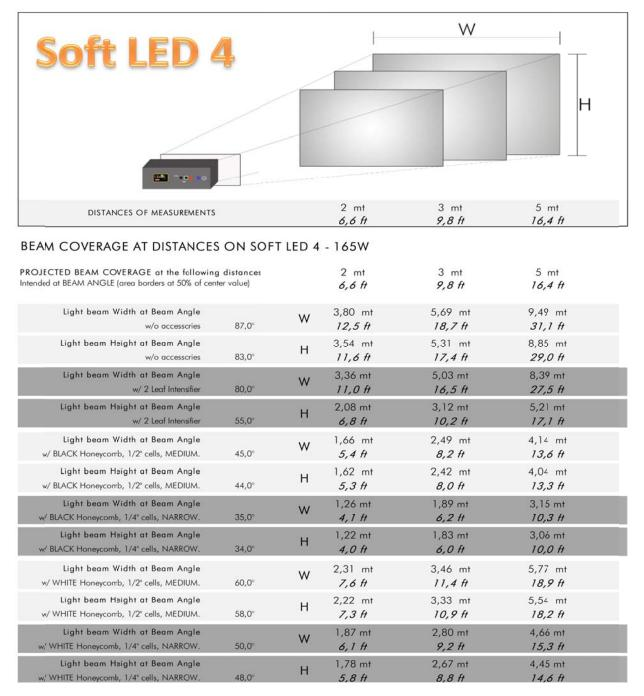
C.C.T. (Correlated Color Temperature) balanced to match 5.600°K DAYLIGHT LAMPS

Illumination center values at the fo	llowing distances	2 mt <i>6,6 ft</i>	3 mt <i>9,8 f</i> t	5 mt 1 <i>6,4 ft</i>
SL4 Daylight w/o Front Accessories	5 005 1	1.496 lux	665 lux	239 lux
Central Light intensity (Cardle Power) SL4 Daylight with Intensifier	5.985 cd	1 <i>39 FC</i> 1.972 lux	62 FC 876 lux	22 FC 316 lux
Central Light intensity (Cardle Power)	7.888 cd	183 FC	878 Tux 81 FC	29 FC
SL4 Daylight with Medium Black H.Comb	5.111 cd	1.278 lux	568 lux	204 lux
Central Light intensity (Cardle Power)		<i>119 FC</i>	<i>53 FC</i>	<i>19 FC</i>
SL4 Daylight with Narrow Black H.Comb	4.896 cd	1.224 lux	544 lux	196 lux
Central Light intensity (Cardle Power)		<i>114 FC</i>	<i>51 FC</i>	<i>18 FC</i>
SL4 Daylight with Medium White H.Comb	5.387 cd	1.347 lux	599 lux	215 lux
Central Light intensity (Cardle Power)		<i>125 FC</i>	<i>56 FC</i>	<i>20 FC</i>
SL4 Daylight with Narrow White H.Comb	5.087 cd	1.272 lux	565 lux	203 lux
Central Light intensity (Cardle Power)		<i>118 FC</i>	<i>53 FC</i>	<i>19 FC</i>





PHOTOMETRIC DATA: Soft Beam Sizes



BEAM CONTROL & SOFT SHADOWS WITH ANY ACCESSORY UTILIZED



www.desisti.it



SOFT LED 4 VERSIONS & MODEL NUMBERS

MOD.	DESCRIPTION
	TUNGSTEN BALANCED CCT (CRI higher than 95) 230/240V Versions
LT4670.110	 "SOFT LED 4" 230/240V 165W CRI>95 Tungsten CCT, M.O. DMX LED Softlight including: Mod. L4670.101 M.O. SOFTLED 4 - 230/240V FIXTURE HEAD, with Soft Beam Alluminium Optycs POWERCON IN & OUT PANEL MOUNTED CONNECTORS. XLR 5 Pin DMX IN & OUT PANEL MOUNTED CONNECTORS. 165W LED engine Built In Power Supply 230-240V 50/60Hz DMX controlled. Mod. TCL305140 Remote Phosphors Panel for SOFT LED 4, with CRI>95 TUNGSTEN Balanced Correlated Color Temperature (CCT) Mod. 5403.135 3 mt. detachable Blue POWERCON power cable with bare ends Mod. L4670.110.40 M.O. yoke with 28,57 mm. spigot (B.S. 1 1/8"), with top end for "C" clamp DMX cable is not included, to be ordered separately
LT4671.110	"SOFT LED 4" 230/240V 165W CRI>95 Tungsten CCT, P.O. DMX LED Softlight including: Mod. L4670.101 M.O. SOFTLED 4 - 230/240V FIXTURE HEAD, with Soft Beam Alluminium Optycs POWERCON IN & OUT PANEL MOUNTED CONNECTORS. XLR 5 Pin DMX IN & OUT PANEL MOUNTED CONNECTORS. 165W LED engine Built In Power Supply 230-240V 50/60Hz DMX controlled. Mod. TCL305140 Remote Phosphors Panel for SOFT LED 4, with CRI>95 TUNGSTEN Balanced Correlated Color Temperature (CCT) Mod. 5403.135 3 mt. detachable Blue POWERCON power cable with bare ends Mod. L4671.110.40 P.O. yoke with 28,57 mm. spigot (B.S. 1 1/8"), with top end for "C" clamp DMX cable is not included, to be ordered separately
	TUNGSTEN BALANCED CCT (CRI higher than 95) 100/120V Versions
LT4670.210	 "SOFT LED 4" 100/120V 165W CRI>95 Tungsten CCT, M.O. DMX LED Softlight including: Mod. L4670.201 M.O. SOFTLED 4 - 230/240V FIXTURE HEAD, with Soft Beam Alluminium Optycs POWERCON IN & OUT PANEL MOUNTED CONNECTORS. XLR 5 Pin DMX IN & OUT PANEL MOUNTED CONNECTORS. 165W LED engine Built In Power Supply 230-240V 50/60Hz DMX controlled. Mod. TCL305140 Remote Phosphors Panel for SOFT LED 4, with CRI>95 TUNGSTEN Balanced Correlated Color Temperature (CCT) Mod. 5403.135 3 mt. detachable Blue POWERCON power cable with bare ends Mod. L4670.110.40 M.O. yoke with 28,57 mm. spigot (B.S. 1 1/8"), with top end for "C" clamp DMX cable is not included, to be ordered separately
LT4671.210	 "SOFT LED 4" 100/120V 165W CRI>95 Tungsten CCT, P.O. DMX LED Softlight including: Mod. L4670.201 M.O. SOFTLED 4 - 230/240V FIXTURE HEAD, with Soft Beam Alluminium Optycs POWERCON IN & OUT PANEL MOUNTED CONNECTORS. XLR 5 Pin DMX IN & OUT PANEL MOUNTED CONNECTORS. 165W LED engine Built In Power Supply 230-240V 50/60Hz DMX controlled. Mod. TCL305140 Remote Phosphors Panel for SOFT LED 4, with CRI>95 TUNGSTEN Balanced Correlated Color Temperature (CCT) Mod. 5403.135 3 mt. detachable Blue POWERCON power cable with bare ends Mod. L4671.110.40 P.O. yoke with 28,57 mm. spigot (B.S. 1 1/8"), with top end for "C" clamp DMX cable is not included, to be ordered separately





www.desisti.it

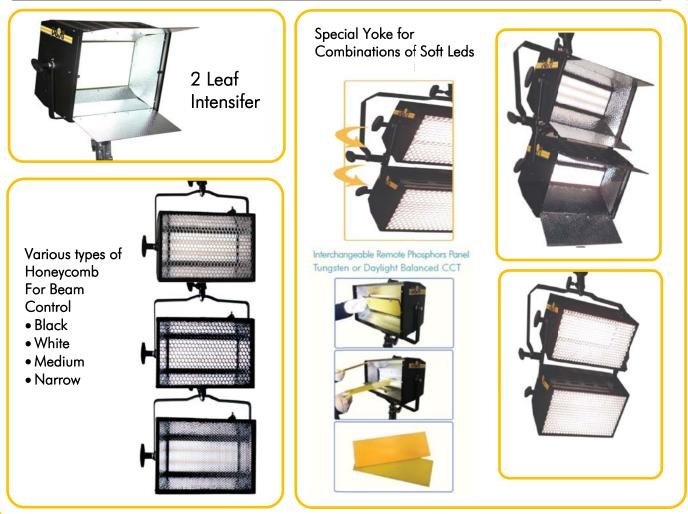
SOFT LED 4 VERSIONS & MODEL NUMBERS

MOD.	DESCRIPTION
	DAYLIGHT BALANCED CCT (CRI higher than 90) 230/240V Versions
LD4670.110	 "SOFT LED 4" 230/240V 165W CRI>90 Daylight CCT, M.O. DMX LED Softlight including: Mod. L4670.101 M.O. SOFTLED 4 - 230/240V FIXTURE HEAD, with Soft Beam Alluminium Optycs POWERCON IN & OUT PANEL MOUNTED CONNECTORS. XLR 5 Pin DMX IN & OUT PANEL MOUNTED CONNECTORS. 165W LED engine Built In Power Supply 230-240V 50/60Hz DMX controlled. Mod. DCL305140 Remote Phosphors Panel for SOFT LED 4, with CRI>90 DAYLIGHT Balanced Correlated Color Temperature (CCT) Mod. 5403.135 3 mt. detachable Blue POWERCON power cable with bare ends Mod. L4670.110.40 M.O. yoke with 28,57 mm. spigot (B.S. 1 1/8"), with top end for "C" clamp DMX cable is not included, to be ordered separately
LD4671.110	 "SOFT LED 4" 230/240V 165W CRI>95 Daylight CCT, P.O. DMX LED Softlight including: Mod. L4670.101 M.O. SOFTLED 4 - 230/240V FIXTURE HEAD, with Soft Beam Alluminium Optycs POWERCON IN & OUT PANEL MOUNTED CONNECTORS. XLR 5 Pin DMX IN & OUT PANEL MOUNTED CONNECTORS. 165W LED engine Built In Power Supply 230-240V 50/60Hz DMX controlled. Mod. DCL305140 Remote Phosphors Panel for SOFT LED 4, with CRI>90 DAYLIGHT Balanced Correlated Color Temperature (CCT) Mod. 5403.135 3 mt. detachable Blue POWERCON power cable with bare ends Mod. L4671.110.40 P.O. yoke with 28,57 mm. spigot (B.S. 1 1/8"), with top end for "C" clamp DMX cable is not included, to be ordered separately
	DAYLIGHT BALANCED CCT (CRI higher than 90) 100/120V Versions
LD4670.210	 "SOFT LED 4" 100/120V 165W CRI>90 Daylight CCT, M.O. DMX LED Softlight including: Mod. L4670.201 M.O. SOFTLED 4 - 100/120V FIXTURE HEAD, with Soft Beam Alluminium Optycs POWERCON IN & OUT PANEL MOUNTED CONNECTORS. XLR 5 Pin DMX IN & OUT PANEL MOUNTED CONNECTORS. 165W LED engine Built In Power Supply 100-120V 50/60Hz DMX controlled. Mod. DCL305140 Remote Phosphors Panel for SOFT LED 4, with CRI>90 DAYLIGHT Balanced Correlated Color Temperature (CCT) Mod. 5403.135 3 mt. detachable Blue POWERCON power cable with bare ends Mod. L4670.110.40 M.O. yoke with 28,57 mm. spigot (B.S. 1 1/8"), with top end for "C" clamp DMX cable is not included, to be ordered separately
LD4671.210	 "SOFT LED 4" 100/120V 165W CRI>90 Daylight CCT, P.O. DMX LED Softlight including: Mod. L4670.201 M.O. SOFTLED 4 - 100/120V FIXTURE HEAD, with Soft Beam Alluminium Optycs POWERCON IN & OUT PANEL MOUNTED CONNECTORS. XLR 5 Pin DMX IN & OUT PANEL MOUNTED CONNECTORS. 165W LED engine Built In Power Supply 100-120V 50/60Hz DMX controlled. Mod. DCL305140 Remote Phosphors Panel for SOFT LED 4, with CRI>90 DAYLIGHT Balanced Correlated Color Temperature (CCT) Mod. 5403.135 3 mt. detachable Blue POWERCON power cable with bare ends Mod. L4671.110.40 P.O. yoke with 28,57 mm. spigot (B.S. 1 1/8"), with top end for "C" clamp DMX cable is not included, to be ordered separately



SOFT LED 4 OPTIONALS & ACCESSORIES

MOD.	DESCRIPTION			
HONEYCOMBS				
L4675.200	BLACK Honeycomb for SOFT LED 4 fixtures, 1/4" black honeycomb, NARROW.			
L4675.210	BLACK Honeycomb for SOFT LED 4 units, 1/2" black honeycomb, MEDIUM.			
L4675.300	WHITE Honeycomb for SOFT LED 4 fixtures, 1/4" white honeycomb, NARROW.			
L4675.310	WHITE Honeycomb for SOFT LED 4 units, 1/2" white honeycomb, MEDIUM.			
	INTENSIFIER			
L4676.200	2 Leaf Intensifier for SOFT LED 4 fixtures			
COLORFRAME				
L4677.100	Colorframe for SOFT LED 4 fixtures			
REMOTE PHOSPHORS PANELS				
TCL305140	Remote Phosphors Panel for SOFT LED 4, with CRI>95 TUNGSTEN Balanced Correlated Color Temperature (CCT)			
DCL305140	Remote Phosphors Panel for SOFT LED 4, with CRI>90 DAYLIGHT Balanced Correlated Color Temperature (CCT)			
	STANDARD YOKES MANUAL AND POLE OPERATED			
L4670.110.40	Manual Operated Stirrup with B.S. spigot for SOFT LED 4 fixtures			
L4670.220.40	Manual Operated stirrup (w/o spigot) for SOFT LED 4 fixtures			
L4671.110.40	Pole Operated Stirrup with B.S. spigot for SOFT LED 4 fixtures			
L4671.300.40	Pole Operated Stirrup with DIN spigot for SOFT LED 4 fixtures			
	DOUBLE YOKE MANUAL OPERATED FOR 2 PIECES OF SOFTLED 4			
L4670.400.40	Manual Operated DOUBLE YOKE with B.S. spigot to assembly 2 pieces of SOFT LED 4 fixtures one on top of the other.			
	The Yoke allows the individual tilting of each SOFT LED 4 and a common tilting of both units.			



www.desisti.it